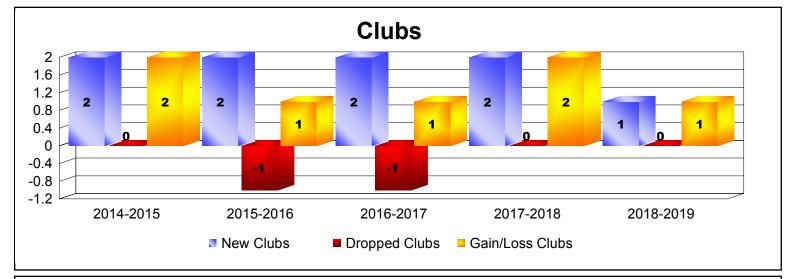
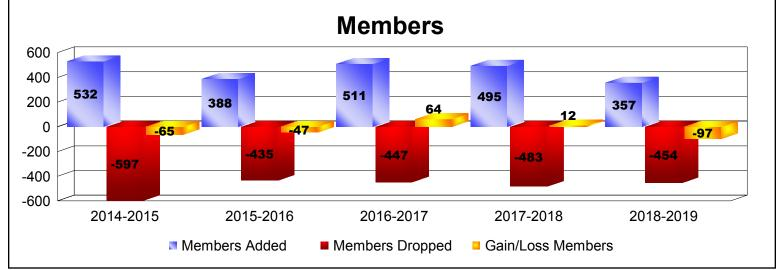
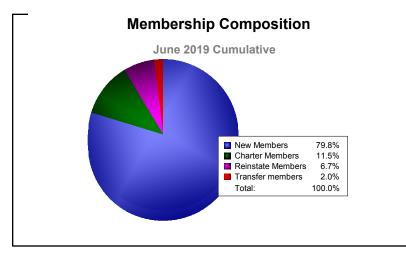
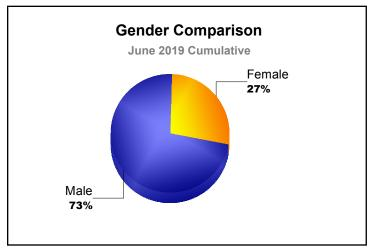
District 300B2 As of June 2019 Cumulative

Year	New Clubs	Dropped Clubs	Gain/ Loss Clubs	New Members	Charter Members	Reinstate Members	Transfer Members	Total Member Added	Total Members Dropped	Gain/ Loss Members
2014-2015	2	0	2	395	69	59	9	532	-597	-65
2015-2016	2	-1	1	273	82	26	7	388	-435	-47
2016-2017	2	-1	1	419	70	15	7	511	-447	64
2017-2018	2	0	2	394	65	32	4	495	-483	12
2018-2019	1	0	1	285	41	24	7	357	-454	-97
Average	2	0	1	353	65	31	7	457	-483	-27









MBR0065 Page 1 of 1 10/3/2019 3:08:39PM